

## Net Tangible Assets & Monthly Investment Report

31 MARCH 2024

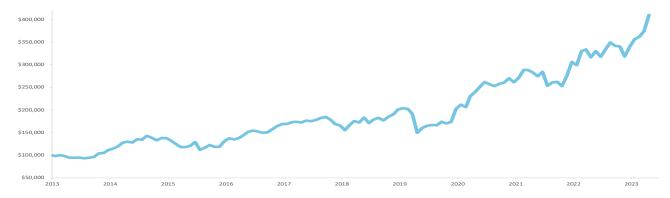
# Simple ideas, simple businesses

Seeking to build long-term wealth by finding and exploiting investment anomalies around the world

Net Tangible Asset (NTA) backing per ordinary share (After fees and expenses, all figures are unaudited) <sup>1</sup>	March 2024	Company performance (net of fees) <sup>2</sup>	1 Month	3 Months	1 Year	3 Years pa	5 Years pa	7 Years pa	Since inception pa	Total return	Gross dividend yield (pa)
NTA before tax accruals	\$ 2.0958	PM Capital Global Opportunities Fund	9.5%	15.2%	29.6%	19.6%	19.0%	16.1%	14.7%	310.1%	7.2%
NTA after tax (excluding deferred tax assets)	\$ 1.8254										

<sup>1.</sup> Past performance is not a reliable indicator of future performance. 2. Performance adjusted for capital flows including those associated with the payment of dividends and tax, share issuance and/or cancellations (option exercise, dividend reinvestment plan, share purchase plan, and equal access buyback).

#### Portfolio performance, growth of AUD \$100,000\*

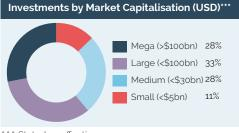


<sup>\*</sup> Excludes the impact of changes in ordinary share capital (i.e. option exercise, DRP), dividends, and tax paid. After all costs and expenses (excluding tax), including (but not limited to) management fees, listing fees, registry costs, audit costs, and directors' fees.

Portfolio investment theme	Weighting^^	Current stock example	
Domestic Banking - Europe	25%	ING Groep	
Commodities - Energy	17%	Shell	
Commodities - Industrial metals	17%	Freeport-McMoRan	
Domestic Banking - USA	13%	Bank of America	
Industrials	11%	Siemens	
Gaming	11%	Wynn Resorts	
Housing Ireland & Spain	7%	Cairn Homes	
Alternative Investment Managers	6%	Apollo Global Managemen	t
Other	6%	Currency exposure^^^	100%
Long Equity Position	113%	AUD	72%
Direct Short Position	-4%	EUR	7%
Index Short Position	-12%	HKD	7%
Net Invested Equities	97%	GBP	6%
Total holdings	46	Other	8%



^ 'Domicile of Listing' represents the location of stock exchange listing of each entities' head office.



^^^ Stated as effective exposure.

 $^{\prime\prime\prime}$  Breakdown of portfolio's long equity holdings into market cap. bands.

<sup>^^</sup> Quoted before tax liability on unrealised gains.

<sup>&</sup>quot;Based on share price as at 31 March 2024 and the dividend guidance issued to the ASX on 8 February 2024. The intended fully franked dividend is subject to there being no material adverse changes in market conditions and the investment performance of the Company's portfolio. The Company's ability to continue paying fully franked dividends is dependent on the payment of tax on investment profits and there can be no guarantee that such profits will be generated in the future.

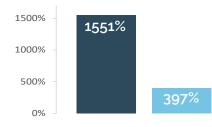


## **Company commentary**

- Positive contributors to the performance over the month were the portfolio's copper holdings, Teck Resources, Freeport-McMoRan and Grupo Mexico. European banking positions ING Groep, CaixaBank and AIB Group Plc were also substantial contributors.
- Given the strength displayed across equity market globally in March there were limited detractors to performance. Siemens AG being the largest detractor with its share price pulling back modestly after recent gains.
- No new positions were initiated through the month however existing positions in Newmont, Wynn Resorts (together with Wynn Macau) and Neinor Homes were all increased.
- The Company exited its position in Flutter Entertainment after its share price reached a 12-month high, and also reduced Airbus. While we remain strong believers in the Flutter business longer term, recent share price strength saw valuation reach our target levels. Flutter's performance in recent months had been supported by its US listing and strong 2023 results announcements which drove upgrades to consensus estimates.
- The long equity position at month's end closed at 113%, with a net equity position of 97%.

Top 10 stocks	
Stock name	GICS Sector
Allied Irish Bank	Banks
Apollo Global Management	Alternative Investment Managers
Bank of America	Banks
CNOOC	Energy
Freeport-McMoran Copper	Materials
ING Groep	Banks
Shell	Energy
Siemens	Industrial
Teck Resources	Metals & Mining
Wynn Resorts	Consumer Services

PM Capital has been operating its global investment strategy via an unlisted fund since October 1998. This unlisted fund's performance adjusted to reflect PGF's fee structure has produced a (proforma - not actual) total pre-tax return of 1551% vs the MSCI World Net Total Return Index (AUD) of 397% to 31 March 2024.



PM Capital Total MSCI World Net Pre-tax Return Total Return Index

PM Capital Limited, founded in 1998, is a globally-focussed fund manager that invests money on behalf of private clients, the clients of financial advisers and institutions. PM Capital's goal is to build long-term wealth by investing in global markets with patience and conviction.

#### **Further Information: Investment Manager Representative Contacts**

www.pmcapital.com.au T: +61 2 8243 0888 E: pmcapital@pmcapital.com.au

John Palmer T: +61 447 471 042 E: jpalmer@pmcapital.com.au

Nicholas Healey T: +61 447 814 784 E: nhealey@pmcapital.com.au

## **Key Company Details**

#### **ASX Code**

PGF

ACN

166 064 875

#### **Trading commenced**

12 December 2013

#### Shares on issue

409,124,707

#### Category

Global equities (long/short)

#### Investment style

Fundamental, bottom-up, researchintensive approach

#### **Number of stocks**

As a guide, around 40 globally listed equities.

#### Suggested investment time

Seven years plus

#### Investor profile

PGF may be appropriate for investors seeking to profit from long-term capital growth over an investment horizon of seven years or longer, through investment in a concentrated portfolio of global (including Australian) equities and other investment securities

### Important Notice

PM Capital Global Opportunities Fund Limited ACN 166 064 875 (PGF) has prepared the information in this announcement. This announcement has been prepared for the purposes of providing general information only and does not constitute an offer. invitation, solicitation or recommendation with respect to the purchase or sale of any securities in PGF. Nor does it constitute financial product or investment advice nor take into account your investment objectives, taxation situation, financial situation or needs. An investor must not act on the basis of any matter contained in this announcement in making an investment decision but must make its own assessment of PGF and conduct its own investigations and analysis. Past performance is not a reliable indicator of future performance. See the ASX Company Announcements platform at www. asx.com.au for further information. Announcement authorised by: Benjamin Skilbeck - Director

Address: Level 11, 68 York Street, Sydney NSW 2000, Australia

#### **Share Registry Enquiries**

#### **Boardroom Pty Limited**

T: 1300 737 760

E: enquiries@boardroomlimited.com.au